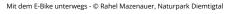


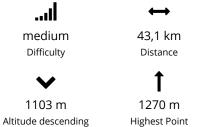


Diemtigtal House Trail E-Bike Tour E-Bike





Tour Dates:



1103 m Altitude


669 m

Θ

3 h

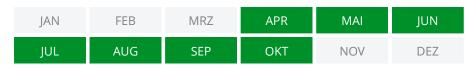
Duration

Lowest Point



©2022 destination.one | ©2022 OSM & Contributors (www.op

Recommended Seasons:



An e-bike tour alongside magnificent Diemtigtal house facades. Discover and admire the beauty of traditional chalet architecture.

The Diemtigtal valley beckons with an intact and charming landscape and a traditional settlement structure featuring a wealth of carefully preserved and vibrant architecture. Thanks to its scenic beauty and well-maintained building heritage, an abundance of natural assets and extensive biodiversity, the Diemtigtal valley carries the 'Regional Nature Park – Landscape of National Distinction' label. Magnificent wooden chalets from the 18th and 19th centuries characterize the Diemtigtal valley.

This traditional construction method is still used today. The municipality of Diemtigen has succeeded in preserving the settlement character of the valley in an exemplary manner. Discover the most impressive farmhouses by e-bike along the

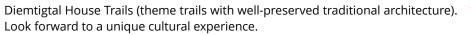
Ratings:

BUNSCHEN FRIBERIG

- ★★☆☆☆ Kondition
- ✿☆☆☆☆ technique
- ★★★☆☆ Erlebnisqualität
- ★★★★☆ Panorama

Address:

3753 Diemtigen



Startpoint: railway station, Oey-Diemtigen

Destinationpoint:

railway station, Oey-Diemtigen

Directions:

From Oey-Diemtigen railway station, follow the valley road to the Katzenloch bridge and turn right in the direction of Diemtigen. After a few kilometres you reach the village of Diemtigen with its magnificent houses and church. The ride continues back to the valley road, which takes you along the Fildrich to Schwenden.

A short detour on the Grimmialp to the Blauseeli is worthwhile: the small lake with an underground tributary has a calming and soothing effect and invites you to take a short break.

Back on the valley road in the direction of Oey, after a good kilometre after the former Tiermatti inn, you turn off onto a side road that takes you to the former farms of Entschwil, Horboden and Bächlen. The last easy descent takes you back to Oey-Diemtigen railway station.

Equipent:

Your e-bike (if you don't have one, you can rent one online right > here), clothing appropriate to the weather, backpack for food and drinks

Tip:

Get the house trail brochure to make sure you don't miss any of the magnificent houses on your tour. E-bike rental at the Tourist Office of the Diemtigtal Nature Park.

Getting There:

Motorway A6 Bern direction Zweisimmen, 1 km after the Simmenfluhtunnel turn left direction Diemtigtal. Follow the Diemtigtalstrasse into the valley for 4 km to the village of Oey.

Parking:

Free parking is available on the market square immediately after the Gasthof Hirschen (500 m from the entrance to the village of Oey). Alternatively, there is paid parking at Oey-Diemtigen railway station.

Rates for parking at Oey-Diemtigen railway station

interla

Author:

Rahel Mazenauer

Organisation:

Naturpark Diemtigtal https://www.diemtigtal.ch/



Source: outdooractive.com ID: oaTour_52670801 Last changed on 16.04.2024, 10:45



4 hours Fr. 4

5 hours Fr. 4.50

6 hours Fr. 5

7 hours Fr. 5.50

8 hrs. Fr. 6

Public Transit:

By train to Oey-Diemtigen station (Spiez-Zweisimmen line).

Additional Information:

Information regarding duration, fitness requirements and technique depend on the chosen bike type (i.e. mountain bike, e-bike, touring bike, racing bike). These are approximate guidelines.

You can obtain a flyer with background information on the Diemtigtal houses from the Diemtigtal Nature Park office. You can also find exciting background information on the houses along the trail in our > App.

For more information please contact:

Diemtigtal Nature Park

Bahnhofstrasse 20

3753 Oey

Phone +41 33 552 26 00

info@diemtigtal.ch

www.diemtigtal.ch









Blick auf Dorf Diemtigen - © Martin Wymann / Naturpark Diemtigtal

Prächtiges Beispiel beim Hinteren Riedli -© Martin Wymann / Naturpark Diemtigtal



